# COMPARATIVE STUDY OF RAINWATER QUALITY AT CUET CAMPUS AREA, HARVESTED FROM ROOFTOP AND OPEN SPACE

M A Hossen\*1 and A Hoque<sup>2</sup>

<sup>1</sup>Research Lecturer, Center for Environmental Science & Engineering Research, CUET, Bangladesh, e-mail: arifhossen0101@gmail.com <sup>2</sup>Professor, Department of Civil Engineering, CUET, Bangladesh, e-mail: asiful135@yahoo.com

#### \*Corresponding Author

## ABSTRACT

Currently, Rainwater Harvesting System (RWS) is considered as one of the most important sustainable drinking water source. But there are so many factors that affect the rainwater quality, roof surface is one of them. This study is focused to compare the rainwater quality in between harvested from Rooftop and Open Space. Rainwater samples were collected from July 2018 to January 2019 by 500 ml polypropylene bottle. In almost every sample, the concentration of different physiochemical (pH, Temperature, Conductivity, Total Dissolved Solids, Turbidity, Alkalinity, Hardness, Carbon dioxide, Sulfate (SO<sub>4</sub><sup>2-</sup>) and Nitrate (NO<sub>3</sub><sup>-</sup>)) and trace metals (Fe, Pb, Zn, Mn, Cd, Cr, Cu) parameters were found higher in rooftop harvested rain water than the open space harvesting. For evaluating the water quality of harvested rainwater with time, both water (one collected from rooftop another directly from open space) is stored for long time (July 2018 to January 2019) and tested that water at regular interval. From the tested result it is revealed that for both conditions the physico-chemical parameters are not changed but the bacteriological parameters changed with time.

**Keywords:** Rainwater quality, Rooftop, Open space, Physico-chemical parameters; Bacteriological parameters.

5<sup>th</sup> International Conference on Civil Engineering for Sustainable Development (ICCESD 2020), Bangladesh

# 1. INTRODUCTION

Water is a key commodity which is necessary for all living beings to grow and reproduce (Ahmed, 2010; Al-Khatib, Daoud, Rasmawi, Wa'rra & Kassabry, 2005). Sustainable development is based on clean water (Ezbakhe, 2018). The Sustainable Development Goals tackle this problem in Objective 6, which seeks to: "Ensure accessibility and sustainable water and sanitation management for all." Target 6.1 sets out: "Achieving universal and equitable access for all to secure and affordable drinking water by 2030" and significantly improving global recycling and secure reuse. But, now-a-days drinking water scarcity is one of the most significant environmental issues in developing countries (Cohen-Shacham, Walters, Janzen, & Maginnis, 2016). Whereas, Water scarcity impacts all industries of society and the economy and threats the sustainability of natural resources (Mancosu, Snyder, Kyriakakis, & Spano, 2015). Most developing countries go through industrialization and population growth so fast that the drinking water supply cannot keep up with the demand. The rapid development of cities and consequent population explosion in urban areas has led to depletion of surface water resources as well as ground water resources (Perilla, Gomez, Diaz, & Cortezon, 2012). In this condition Rainwater Harvesting System (RWS) is considered as one of the most important sustainable drinking water source. But rainwater may pollute by several things. Factors that influence the quality of harvested rainwater include: roof geometry (size, exposure, and inclination), roof material (chemical characteristics, roughness, surface coating, age, and weather ability), location of the roof (proximity of pollution sources), maintenance history of the roof, rainfall events (wind speed, intensity, and pollutant concentration), other meteorological factors (seasons, weather characteristics, and antecedent dry period), and concentration of substances in the atmosphere (transport, emission, half-life, and phase distribution) (Abbasi & Abbasi, 2011).

Several research were done in Bangladesh about the potentiality of harvested rainwater(Akter & Ahmed 2015; Ashraful & Islam 2015; Rahman, Khan, Akib, Din, Biswas, & Shirazi, 2014; Dakua, Akhter, Biswas, Siddique, & Shihab, 2014; Islam, Chou, Kabir, & Liaw, 2010). Islam et al., 2011, studied about the feasibility and acceptability of rainwater for Dhaka city, Akter & Ahmed 2015, studied about the potentiality of rainwater harvesting in chittagong city and Alam et al., 2012, caried out a study about the feasibility of rainwaterv harvesting for Sylhet city. This paper is mainly focused on the comparison between rooftop and open space harvested rainwater-quality parameters and also evaluate the stored water quality of harvested rainwater with time.

# 2. METHODOLOGY

# 2.1 Instrument- Setup

The roof size for rooftop rainwater collection is  $(20' \times 10')$  with 15° inclination and 12' height. A 500-liter storage tank is used for storing the rainwater. For collecting rainwater from open space, a frame like Figure 1 is used. The frame is placed in the top of the civil engineering building at CUET campus. The frame is consist of two step, in upper step a 50 litre water bucket is placed for collecting rainwater directly from space and in lower step there are two 5 litre container, the left side one is for first flash rainwater collecting and the right side one is for after first flash rainwater collecting.

5<sup>th</sup> International Conference on Civil Engineering for Sustainable Development (ICCESD 2020), Bangladesh



**Rooftop Harvesting** 



Open Space Harvesting

Figure 1: Instrument setup for rainwater collection.

# 2.2 Rainwater Sampling

The sampling of rainwater from rooftop and open space were performed 16 times with 500 mL polypropylene bottles for a period July 2018 to December 2018. At the time of collection of sampling, always tried to take samples as per sampling guideline. Rainwater from Open space harvested and Rooftop harvested is stored separately in 50-litre tank for evaluating the water quality of harvested rainwater with time.

# 2.3 Laboratory Analysis

It has assembled around 60 different samples and tested for different physiochemical (pH, Temperature, Conductivity, Total Dissolved Solids, Turbidity, Alkalinity, Hardness, Carbon dioxide, Sulfate  $(SO_4^{2-})$  and Nitrate  $(NO_3^{-})$ , trace metals (Fe, Pb, Zn, Mn, Cd, Cr, Cu) and microbiological (TC) characteristics. The testing methods and standard of WHO & Bangladesh is shown in Table 1.

Water Quality Parameters	Bangladesh Standards (mg/L)	WHO Guide Line	Methods/ Equipment
pН	6.5-8.5	6.5-8.5	pH Meter
Electrical Conductivity	-µs/cm	-	Multi-meter
Total Dissolved Solid	1000	-	Multi-meter
Turbidity	10 NTU	-	Turbidity meter
Alkalinity as CaCO3	-	-	Titrimetric
Hardness as CaCO3	200-500	-	Titrimetric
Carbon dioxide (CO <sub>2</sub> )	-	-	Titrimetric
Nitrate	10	50.0 as N	UV-VIS
Sulfate (SO <sub>4</sub> <sup>2-</sup> )			UV-VIS
Iron	0.3-1.0	-	UV-VIS
Copper	1	2	UV-VIS
Lead	0.05	0.01	AAS
Zinc	5	-	UV-VIS
Manganese	0.1	-	UV-VIS
Chromium	0.05	0.05(P)	UV-VIS
Cadmium	0.005	0.003	AAS
TC	0 CFU (N/100mL)	0	Membrane Filtration Method

Table 1: Testing methods and standards (WHO & Bangladesh) of different water quality parameters

## 3. RESULT & DISCUSSION

### 3.1 Open Space Harvesting

Descriptive statistics for selected parameters of open space harvested rainwater were presented in Table 2 both for first flash and after first flash rainwater. The statistical analysis showed no statistically significant difference in the concentration of pH of the first flush and the corresponding the rainwater of after first flash (Table 2). The mean concentration of pH in first flash tank is slightly higher than the tank of after first flash. The mean value of pH at all sampling points was in the acidic range and fluctuated between 4.52 and 7.01. Mean EC values of first flash and after first were 14.97  $\mu$ S/cm and 12  $\mu$ S/cm respectively which is very much lower than the threshold set by Bangladesh Standard for drinking water. The statistical difference in between first flash and after first flash for TDS concentration were found same as EC. The mean concentration of alkalinity values for first flash and after first flash rainwater were found 5.79 mg/l and 5.46 mg/l respectively. Mean hardness values of first flash and after first flash rainwater were 51.79 and 38.4 (mg CaCO<sub>3</sub>/L), respectively (Table 2), i.e., hardness exhibited higher mean values in waters (first-flush) and was around 26 times greater than the concentrations in after first flash water tanks. The concentration of sulfate and nitrate were found higher in the first flash tank than the after first flash tank. The reasons behind the higher concentration of sulfate and nitrate in first flash tank is, generally the pollutants  $SO_x$  and  $NO_x$  present in air accumulates in initial rainfall. There is no statistically significant difference in the concentration of all trace metals (Fe, Cu, Zn, Mn, and Cr) of the first flush and the corresponding the rainwater of after first flash (Table 2). The concentration of lead and cadmium were not found within the minimum detection limit.

Parameters	First Flash	After First Flash
рН	$5.85\pm0.80$	$5.7\pm0.78$
Conductivity (µS)	$14.97 \pm 5.62$	$12 \pm 6.04$
TDS (mg/l)	$9.94\pm3.16$	$8.2\pm3.35$
Turbidity (NTU)	$1.5\pm0.78$	$1.4 \pm 0.38$
Alkalinity as CaCO3 (mg/l)	$5.79 \pm 1.08$	$5.46\pm0.95$
Hardness as CaCO3 (mg/l)	$51.79 \pm 18.36$	$38.4 \pm 14.2$
Sulfate $(SO_4^{2-})$ (mg/l)	$0.43\pm0.65$	$0.23\pm0.18$
Nitrate (NO <sub>3</sub> <sup>-</sup> ) (mg/l)	$0.22 \pm 0.27$	$0.13\pm0.16$
Iron	$0.07\pm0.11$	$0.06\pm0.09$
Copper	$0.018\pm0.01$	$0.02\pm0.012$
Zinc	$0.19\pm0.019$	$0.14\pm0.023$
lead	0	0
Manganese	$.0013 \pm .0006$	$.0003 \pm .0005$
Chromium	$0.0074 \pm 0.0086$	$0.002\pm0.001$
Cadmium	0	0

Table 2: Descriptive Statistics of Open Space Harvested Rainwater

#### 3.2 Comparisons in Between Open Space and Rooftop Harvested Rainwater

In almost every sample, the concentration of selected parameters found higher in rooftop harvested rain water than the open space harvesting (Table 3). Especially for the concentration of pH, Iron and Zn, the variation was considerable. The concentration of pH value for open space harvesting found in between 4.52 to 7.68, whereas for rooftop harvesting it is found 6.85 to 8.66. Same for Iron concentration, for open space harvesting found in between 0.01 - 0.11 mg/l, whereas for rooftop harvesting it is found 0.03 - 0.32 mg/l. Zinc concentration for rooftop harvested rainwater was found 0.18 - 0.37 mg/l but for open space harvesting it was in the range of 0.06 -0.23 mg/l.

Table 3: Comparison of CUET Campus Rainwater Quality between Open space harvesting and Roof
top harvesting

Parameters	<b>Open Space Harvesting</b>		<b>Rooftop Harvesting</b>	
	Median	Range	Median	Range
рН	5.76	4.52 - 7.68	7.2	6.85 - 8.66
Conductivity (µS)	13.89	8.39 - 26.6	54.9	27.1 - 63
TDS (mg/l)	9.51	5.95 -16.6	38.2	19.7 - 41.8
Turbidity (NTU)	1.16	0.6 - 3.48	1.3	0.41 - 2.19
Alkalinity as CaCO3 (mg/l)	6	4.0 - 8.0	23	20 - 25
Hardness as CaCO3 (mg/l)	50	15 - 80	60	35 - 90
Sulfate (SO <sub>4</sub> <sup>2-</sup> ) (mg/l)	0.5	0 - 2	1	0 -11
Nitrate (NO <sub>3</sub> <sup>-</sup> ) (mg/l)	0.22	0 - 0.89	0.47	0 - 0.88
Nitrite (NO <sub>2</sub> -)	0.14	0 - 2	0.5	0 -2
Iron (mg/l)	0.03	0.01 - 0.11	0.06	0.03 - 0.32
Copper (mg/l)	0.02	0.01 - 0.04	0.03	0.01 - 0.08
Zinc (mg/l)	0.19	0.06 -0.23	0.23	0.18 - 0.37
lead (mg/l)	0	0	0	0
Manganese (mg/l)	0.001	0.001 - 0.003	0.004	0.001 - 0.007

Parameters	Open Sp	<b>Open Space Harvesting</b>		<b>Rooftop Harvesting</b>	
	Median	Range	Median	Range	
Chromium (mg/l)	0.004	0.001 - 0.022	0.007	0.002 - 0.011	
Cadmium (mg/l)	0	0	0	0	
Total Coliform (TC) (N/100mL)	4	0 - 12	1	0 - 4	

#### 3.3 Stored Rainwater Quality

For comparison both water (one collected from rooftop another directly from open space) was stored for several months and tested that water frequently. From the tested result it is revealed that for both conditions the physicochemical parameters are not changed but the bacteriological parameters changed. The variation of physicochemical parameters with storage period for open space harvested and rooftop harvested rainwater are shown in Figure 2 and Figure 3. For both cases the concentration of Hardness varies more than other parameters. Initially the concentration of Hardness for rooftop harvested rainwater was 60 mg/l. After reaching the concentration to 40 mg/l, the curve for Hardness was being flat till the final sampling date. For the case of open space harvested rainwater, the concentration of Hardness initially was 55 mg/l, after reaching to 70 mg/l for some sampling dates the concentration falls to 40 mg/l finally.

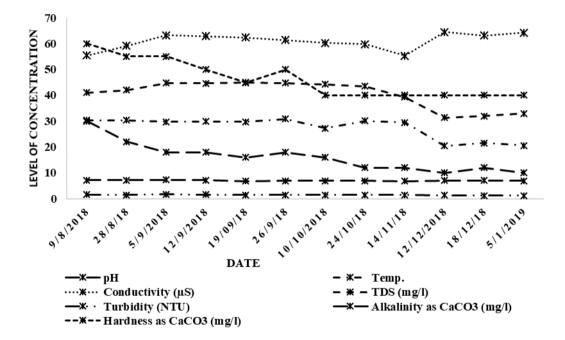


Figure 2: Variation of Physicochemical- Parameters due long-time storage (Roof Top Harvested)

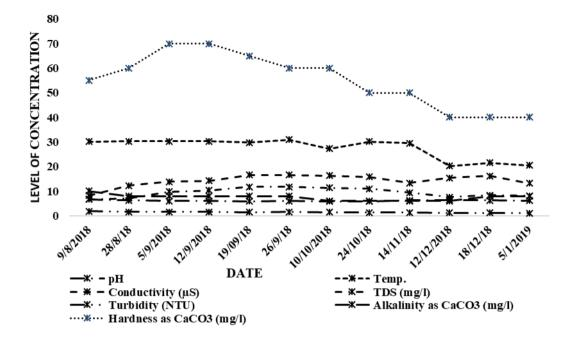


Figure 3: Variation of Physicochemical- Parameters due long-time storage (Open Space Harvested)

For rooftop harvested rainwater, initially the amount of total coliform was found per 100 ml water around 25 which is reduced to 4 (Figure 4). And for open space harvested rainwater, initially the amount of total coliform was found per 100 ml water around 140 which was reduced to 10 (Figure 5).

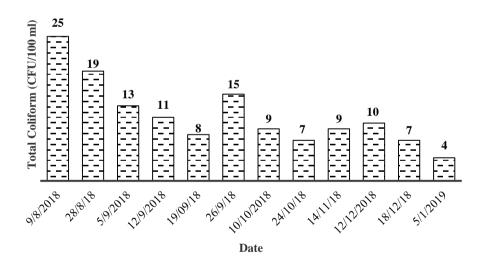


Figure 4: Trend of Coliform in Stored Rainwater collected from rooftop

The materials of storage tank were same throughout the storage period, moreover the temperature difference from the first date of storage period to last date was not high. So, the variation of number of coliforms may be due to lack of food for the survival.

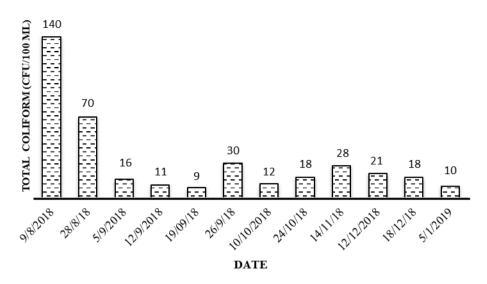


Figure 5: Trend of Coliform in Stored Rainwater collected from Open Space

### 4. CONCLUSIONS

In this study, the quality of harvested rainwater was assessed for different catchment type from July 2018 to January 2018. The difference between the quality of first flash and the after first flash rainwater was also exmined. The rainwaters were also stored from August 2018 to January 2019 and tested them at regular interval. Analysis of rainwater samples revealed that the concentrations of all measured parameters were within the permissible limit for drinking purpose according to Bangladesh Standard. But, the concentrations of all parameters were found higher for first flash rainwater than the rainwater after first flash. In almost every sample, the concentration of selected parameters found higher in rooftop harvested rain water than the open space harvesting. Especially for the concentration of pH, Iron and Zn, the variation was considerable. For stored rainwater, it is revealed that for both conditions (open space and rooftop harvested) the physico-chemical parameters are not changed but the bacteriological parameters changed with time. The reason behind the change of bacteriological parameters may be due to lack of food for the survival of coliform.

#### ACKNOWLEDGEMENTS

The authors grateful to Water Aid Bangladesh for their financial supports and grants.

### REFERENCES

- Abbasi, T., & Abbasi, S. A. (2011). Sources of pollution in rooftop rainwater harvesting systems and their control. Critical Reviews in Environmental Science and Technology, 41, 2097–2167.
- Ahmed, R. (2010), Drinking Water Contamination and Its Effects on Human Health. MPHP 429: Introduction to Environmental Health.
- Akter, A., & Ahmed, S. (2015). Potentiality of rainwater harvesting for an urban community in Bangladesh. Journal of Hydrology, 528, 84-93.
- Alam, R., Munna, G., Chowdhury, M. A. I., Sarkar, M. S. K. A., Ahmed, M., Rahman, M. T., ... & Toimoor, M. A. (2012). Feasibility study of rainwater harvesting system in Sylhet City. Environmental monitoring and assessment, 184(1), 573-580.
- Al-Khatib,I. A., Daoud, F.,Rasmawi, F.,Wa'rra, S.,Kassabry., M. (2005) Seasonal Variation of Bacteriological and Chemical Quality of Drinking Water: A Case, Study in a Palestinian District. Journal of the Chartered Institution of Water and Environmental Management, 3(19).

- Ashraful, A. M., & Islam, M. M. (2015). A Study on Rain Water Harvesting and Comparative Cost Analysis with Withdrawal of Underground Water around Gazipur City. Journal of Environmental Science and Natural Resources, 8(1), 91-94.
- Cohen-Shacham, E., Walters, G., Janzen, C., & Maginnis, S. (2016). Nature-based solutions to address global societal challenges. IUCN, Gland, Switzerland, 97.
- Dakua, M., Akhter, F., Biswas, P. P., Siddique, M. L. R., & Shihab, R. M. (2014). Potential of rainwater harvesting in buildings to reduce over extraction of groundwater in urban areas of Bangladesh. European Scientific Journal, ESJ, 9(10).
- Ezbakhe, F. (2018). Addressing Water Pollution as a means to achieving the sustainable development goals. J Water Pollut Control, 1(1), 6.
- Islam, M. M., Chou, F. F., Kabir, M. R., & Liaw, C. H. (2010). Rainwater: A potential alternative source for scarce safe drinking and arsenic contaminated water in Bangladesh. Water resources management, 24(14), 3987-4008.
- Islam, M. M., Chou, F. F., & Kabir, M. R. (2011). Feasibility and acceptability study of rainwater use to the acute water shortage areas in Dhaka City, Bangladesh. Natural hazards, 56(1), 93-111.
- Mancosu, N., Snyder, R., Kyriakakis, G., & Spano, D. (2015). Water scarcity and future challenges for food production. Water, 7(3), 975-992.
- Rahman, S., Khan, M. T. R., Akib, S., Din, N. B. C., Biswas, S. K., & Shirazi, S. M. (2014). Sustainability of rainwater harvesting system in terms of water quality. The Scientific World Journal, 2014.
- Usaquen Perilla, O.L.; Garcia Gomez, A.; Garcia Gomez, A.; Alvarez Diaz, C.; Revilla Cortezon, J.A. 2012. Methodology to assess sustainable management of water resources in coastal lagoons with agricultural uses: An application to the Albufera lagoon of Valencia (Eastern Spain). Ecol. Indic. 13, 129–143.